

# UNITED STATES SHIPPING GUIDE

Transporting Specimens Within the United States

### **Contents**

Step	1. [	Dangerous goods training	3
	-	Obtain dangerous goods shipping certification	3
Step 2. Shipping supplies			4
	-	Order complimentary supplies	4
	-	Our supply difference	4
	-	Popular supplies	5
Step 3. Test ordering			6
	-	Check the specimen requirements in the test catalog	6
Step 4. Pack your specimen			7
	-	Pack specimens in our color-coded biohazard bags	7
	-	Mayo courier pickup   Shipping on your own	8
	-	Contact Information	8
Step 5. Packing your box		9	
	-	Include items by temperature types in the correct order	9
Step 6. External box markings			11
	-	Category B, non-infectious	11
	-	Category A, infectious	12
Step 7. Shipping info			13
	-	Fill out the shipping label correctly	13

# Step 1. Dangerous goods training

## Obtain dangerous goods shipping certification

Per International Air Transport Association (IATA) regulation, a dangerous goods certificate of training is required for any person who causes dangerous goods to be transported by a public carrier.

To obtain **Dangerous Goods Shipping certification** through Mayo Clinic Laboratories, you must:

- Complete our online course (Renewal is required every two years).
- Take the online self-assessment quiz.
- For audit purposes, retain your training records for a minimum of 36 months.

## **Step 2. Shipping supplies**

#### Order complimentary supplies

To ensure safe specimen transport, Mayo Clinic Laboratories suggests use of our complimentary collection and shipping supplies. To access our online supply catalog, already registered users can visit **mayocliniclabs.com/supplies**.

#### Our supply difference

- Mayo Clinic Laboratories aliquot tubes are pressure-tested. We use "screw-top" tubes to protect from leakage.
- Our boxes are certified and pre-labeled to fulfill the requirements of various regulatory agencies.
- Cool packs are shipped with our refrigerate/ambient mailers.

**NOTE:** Dry ice for frozen shipments must be purchased locally.

#### Popular supplies



T465 Aliquot tube,5 mL



T068 Urine container



T027 Ambient specimen bags



T229 Refrigerate specimen bags



T121 Frozen specimen bags



T328 Frozen shipping box



T362 Refrigerate/ambient shipping box



T787 Pathology packaging kit

### **Step 3. Test ordering**

## Check the specimen requirements in the test catalog

Ensure specimens are collected and prepared according to requirements listed in our online test catalog.



Red-top tubes should be centrifuged and aliquoted within 2 hours of collection.

## **Step 4. Pack your specimen**

## Pack specimens in our color-coded biohazard bags



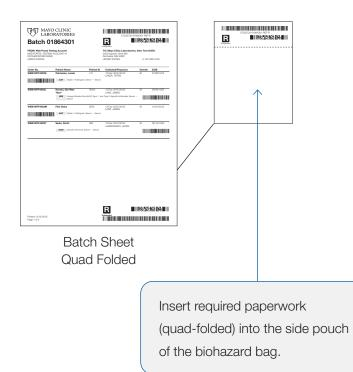
T027 Ambient bag (Orange/White)



T229 Refrigerate bag (Pink)



T121 Frozen bag (Yellow)



#### Mayo courier pickup

If you have a Mayo-provided\* courier service and you have prepared specimens according to the instructions in Specimen Collection and Preparation, your specimens are ready for transport. Place specimens in a dedicated and well-marked area for the courier.

The courier will complete the air waybill, finalize shipping documentation and attach it to the box.

\*FedEx is not a Mayo-provided courier.

This completes the process, Steps 5–7 are not needed.

#### Shipping on your own

Please continue on to Step 5 for further instructions on the proper method to prepare and ship your own box.

#### Contact information

For additional information or assistance regarding shipping procedures, contact the Mayo Clinic Laboratories Glocal Logistics Department:

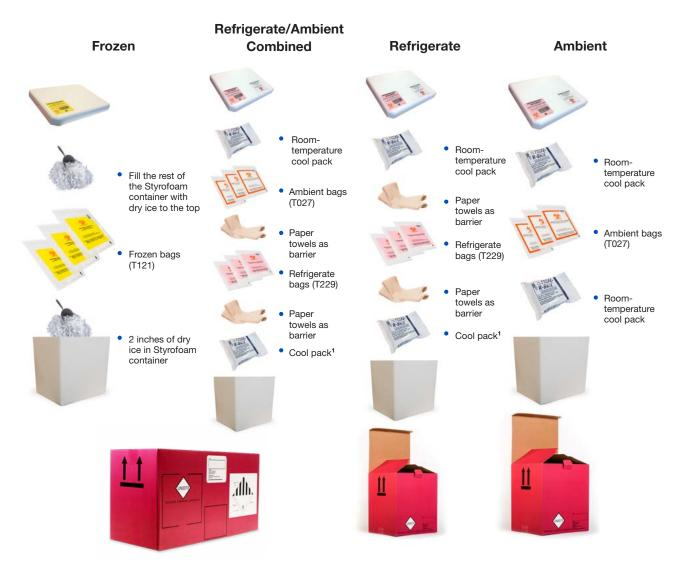
Call US Access Code + 507-266-5700 or + 800-533-1710

Fax US Access Code + 507-284-1790

E-mail mclgloballogistics@mayo.edu

## **Step 5. Packing your box**

## Include items by temperature types in the correct order



#### Seasonal shipping requirements

Summer (April–October) shipping requirements: frozen cool pack required.
Winter (October–April) shipping requirements: refrigerate cool pack required.

## **Step 5. Packing your box**

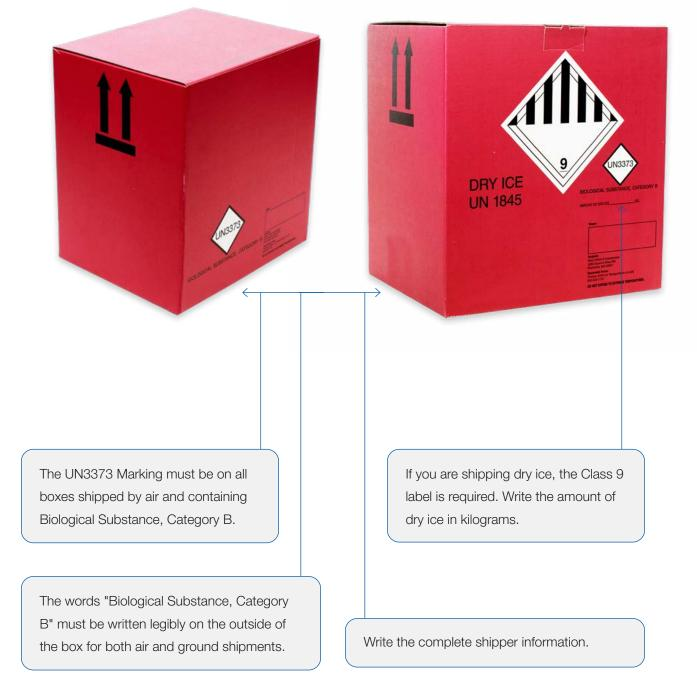
## Include items by temperature types in the correct order



### **Step 6. External box markings**

#### Category B, non-infectious

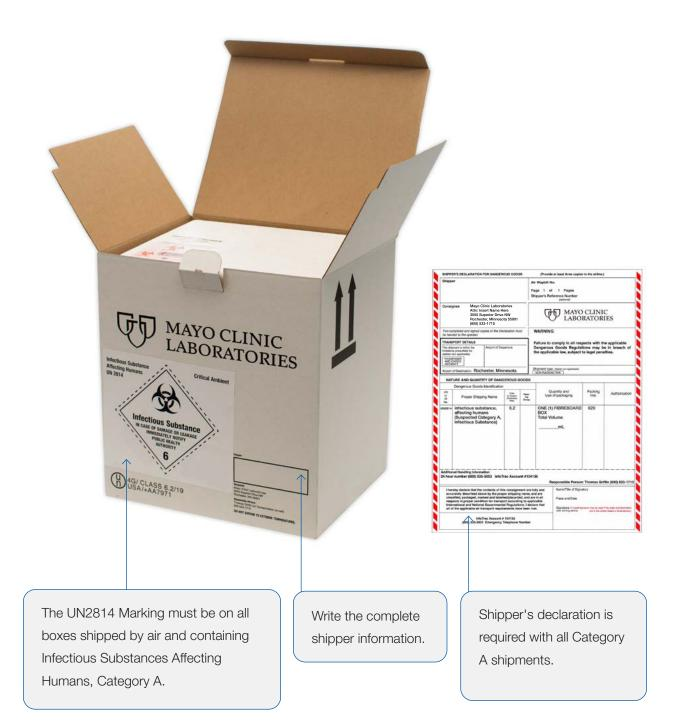
Do not cover any pre-printed markings.



### **Step 6. External box markings**

#### Category A, infectious

Do not cover any pre-printed markings.



### **Step 7. Shipping info**

#### Fill out the shipping label correctly

- Include Mayo Clinic Laboratories complete shipping address (See below).
- Shipping label must be the outermost document in pouch (must be visible at all times).
- If shipping via FedEx utilize "Priority Overnight" service.
- If shipping via UPS utilize "Next Day Air" service.
- If shipping on a Friday please make sure the Saturday Delivery box is checked.
- DRY ICE REQUIREMENT (if applicable): enter 2.2 kg on the shipping label and on the outside of your box.
- Use only clear tape to seal box. Overlap the sides by 2 inches to ensure the container is sealed. Regulatory markings on box must be visible at all times.

#### Shipping info:

Mayo Clinic Laboratories Attn: Tom Griffin 3050 Superior Dr. NW Rochester, MN 55905

Phone: 800-533-1710

MAYO CLINIC LABORATORIES | 3050 Superior Drive NW | Rochester, MN 55901 | mayocliniclabs.com | 800-533-1710

©2021 Mayo Foundation for Medical Education and Research. All rights reserved. MAYO, MAYO CLINIC, Mayo Clinic Laboratories and the triple-shield Mayo logo are trademarks and service marks of MFMER.